Three-point correlations in f(R) models of gravity

Alexander Borisov and Bhuvnesh Jain*

Department of Physics and Astronomy, University of Pennsylvania, Philadelphia, Pennsylvania 19104, USA

(Received 2 December 2008; published 7 May 2009)

Modifications of general relativity provide an alternative explanation to dark energy for the observed acceleration of the universe. We calculate quasilinear effects in the growth of structure in f(R) models of gravity using perturbation theory. We find significant deviations in the bispectrum that depend on cosmic time, length scale and triangle shape. However the deviations in the reduced bispectrum Q for f(R) models are at the percent level, much smaller than the deviations in the bispectrum itself. This implies that three-point correlations can be predicted to a good approximation simply by using the modified linear growth factor in the standard gravity formalism. Our results suggest that gravitational clustering in the weakly nonlinear regime is not fundamentally altered, at least for a class of gravity theories that are well described in the Newtonian regime by the parameters G_{eff} and Φ/Ψ . This approximate universality was also seen in the N-body simulations. Thus predictions for such modified gravity models in the regime relevant to large-scale structure observations may be less daunting than expected on first principles. We discuss the many caveats that apply to such predictions.

DOI: 10.1103/PhysRevD.79.103506

PACS numbers: 98.65.Dx, 04.50.-h, 95.36.+x

I. INTRODUCTION

The energy contents of the Universe pose an interesting puzzle, in that general relativity (GR) plus the standard model of particle physics can only account for about 4% of the energy density inferred from observations. By introducing dark matter and dark energy, which account for the remaining 96% of the total energy budget of the universe, cosmologists have been able to account for a wide range of observations, from the overall expansion of the universe to the large-scale structure of the early and late universe [1].

The dark matter/dark energy scenario assumes the validity of GR at galactic and cosmological scales and introduces exotic components of matter and energy to account for observations. Since GR has not been tested independently on these scales, a natural alternative is that GR itself needs to be modified on large scales. This possibility, that modifications in GR on galactic and cosmological scales can replace dark matter and/or dark energy, has become an area of active research in recent years.

Attempts have been made to modify GR with a focus on galactic [2] or cosmological scales [3–5]. Modified Newtonian dynamics (MOND) and its relativistic version (Tensor-Vector-Scalar, TeVeS) [2] attempt to explain observed galaxy rotation curves without dark matter (but have problems on larger scales). The DGP model [4], in which gravity lives in a 5D brane world, naturally leads to late time acceleration of the universe.

Adding a correction term f(R) to the Einstein-Hilbert action [3] also allows late time acceleration of the universe to be realized.

In this paper we will focus on modified gravity (MG) theories that are designed as an alternative to dark energy

to produce the present day acceleration of the universe. In these models, such as DGP and f(R) models, gravity at late cosmic times and on large-scales departs from the predictions of GR. By design, successful MG models are difficult to distinguishable from viable DE models against observations of the expansion history of the universe. However, in general they predict a different growth of perturbations which can be tested using observations of large-scale structure (LSS) [6–21].

In this paper we consider the quasilinear regime of clustering in which perturbation theory calculations are valid. We explore what f(R) modifications to gravity predict about the behavior of the three-point correlation function. In Sec. II we outline the particular type of f(R) gravity model we will be using for our calculations. In Sec. III we introduce the fundamentals of perturbation theory and, in particular, how it applies to modified gravity. In Sec. IV we focus on second order corrections and, in particular, the Bispectrum. In Sec. V we present our results and compare with other studies of the nonlinear regime. In Sec. VI we discuss the implications for observations.

II. THE f(R) MODIFIED GRAVITY MODEL

In general f(R) models are a modification of the Einstein-Hilbert action of the form:

$$S = \int d^4x \sqrt{-g} \left[\frac{R+f(R)}{2\kappa^2} + \mathcal{L}_m \right],\tag{1}$$

where *R* is the curvature, $\kappa^2 = 8\pi G$, and \mathcal{L}_m is the matter Lagrangian. A major issue with gravity modifications has been that while they are successful at explaining the acceleration of the universe, they also tend to fail to comply with Solar System (very small scales) observations. Recently, though, the so called Chameleon mechanism

^{*}borisov@physics.upenn.edu

ALEXANDER BORISOV AND BHUVNESH JAIN

was found [22,23] that makes it possible to overcome this problem. Significant attempts have been made to include Chameleon behavior [24] in DGP theories as well. One example of an f(R) model that exhibits Chameleon behavior was constructed by Hu and Sawicki [25]. The functional form of f(R) there is derived from a list of observational requirements: it should mimic Λ CDM in the high-redshift regime as well as produce Λ CDM acceleration of the universe at low redshift without a true cosmological constant; it should also fit Solar System observations.

The particular form chosen by [25] is:

$$f(R) = -m^2 \frac{c_1 (R/m^2)^n}{c_2 (R/m^2)^n + 1}$$
(2)

with

$$m^2 \equiv \frac{\kappa^2 \bar{\rho}_0}{3} = (8315 \text{ Mpc})^{-2} \left(\frac{\Omega_m h^2}{0.13}\right),$$
 (3)

where $\kappa \equiv 8\pi G$ and $\bar{\rho}_0$ is the average density today. In this model, modifications to GR only appear at low redshift, when we are safely in the matter dominated regime. The properties of the model are well described by the auxiliary scalar field $f_R \equiv \frac{df(R)}{dR}$.

Before going to the expansion history, it is worth briefly reviewing the main features of this model, following the original presentation in [25]. The trace of the modified Einstein equations serves as the equation of motion for f_R :

$$3\Box f_R - R + f_R R - 2f = -\kappa^2 \rho, \qquad (4)$$

or, in terms of the effective potential,

$$\Box f_R = \frac{\partial V_{\text{eff}}}{\partial f_R}.$$
(5)

The effective mass for the f_R field is then given by the second derivative of V_{eff} , evaluated at its extremum:

$$m_{\rm eff}^2 = \frac{\partial^2 V_{\rm eff}}{\partial f_R^2} = \frac{1}{3} \left(\frac{1+f_R}{f_{RR}} - R \right). \tag{6}$$

The Compton wavelength of the field is then given by $\lambda_{f_R} \equiv m_{\text{eff}}^{-1}$.

It is very convenient to introduce a dimensionless quantity:

$$B = \frac{f_{RR}}{1 + f_R} R' \frac{H}{H'}.$$
(7)

It has been shown [25] that in the high-curvature regime *B* is connected to the Compton wavelength via:

$$B^{1/2} \sim \lambda_{f_R} H \tag{8}$$

and thus is essentially the Compton wavelength of f_R at the background curvature in units of the horizon length.

In the static limit with $|f_R| \ll 1$ and $|f/R| \ll 1$, Eq. (4) becomes

$$\nabla^2 f_R \approx \frac{1}{3} (R - \kappa^2 \rho), \tag{9}$$

where ρ is the local density. This equation has 2 modes of solutions. One is the very high curvature $R \approx \kappa^2 \rho$ and the other one is the low curvature (but still high compared to the background density) $R \ll \kappa^2 \rho$. For more on the interplay of these two regimes and applications in solar system observations see [25].

Let us now move on to the expansion history. For the model to yield behavior that is observationally viable requires a choice for the present day value of the f_R field $f_{R0} \ll 1$. This is equivalent to $R_0 \gg m^2$. In that case the approximation $R \gg m^2$ is valid for the whole expansion history and we have:

$$\lim_{n^2/R \to 0} f(R) \approx -\frac{c_1}{c_2}m^2 + \frac{c_1}{c_2^2}m^2 \left(\frac{m^2}{R}\right)^n.$$
 (10)

In the limiting case of $c_1/c_2^2 \rightarrow 0$ at fixed c_1/c_2 we obtain a cosmological constant behavior ΛCDM . Thus to approximate the ΛCDM expansion history with a cosmological constant Ω_{Λ} and matter density Ω_m we set:

$$\frac{c_1}{c_2} \approx 6 \frac{\Omega_\Lambda}{\Omega_m}.$$
 (11)

This leaves 2 remaining parameters to play with: *n* and c_1/c_2^2 to control how closely the model mimics Λ CDM. Larger *n* mimics until later in the expansion history, while smaller c_1/c_2^2 mimics it more closely.

For flat Λ CDM we have the following relations:

$$R \approx 3m^2 \left(a^{-3} + 4 \frac{\Omega_{\Lambda}}{\Omega_m} \right), \tag{12}$$

$$f_R = -n \frac{c_1}{c_2^2} \left(\frac{m^2}{R}\right)^{n+1}.$$
 (13)

As we will see later these are the necessary ingredients for the application of perturbation theory to the model.

Finally we need to obtain a suitable parametrization of the mode. At the present epoch we have:

$$R_0 \approx m^2 \left(\frac{12}{\Omega_m} - 9\right),\tag{14}$$

$$f_{R0} \approx -n \frac{c_1}{c_2^2} \left(\frac{12}{\Omega_m} - 9 \right)^{-n-1}$$
. (15)

In particular, for $\Omega_{\Lambda} = 0.76$ and $\Omega_m = 0.24$, we have $R_0 = 41m^2$ and $f_{R0} \approx -nc_1/c_2^2/(41)^{n+1}$. From now on we will parametrize the model through f_{R0} and *n*. Fig. 9 in [25] shows that there is a wide range of viable parameter values which satisfy Solar System and Galaxy requirements. We reiterate that what makes this particular f(R) model viable is its Chameleon behavior—the possibility of uniting Galaxy and Solar System observations with the expansion of the Universe.

III. PERTURBATION FORMALISM

By definition, the dark sector (dark matter and dark energy) can only be inferred from its gravitational consequences. In general relativity, gravity is determined by the total stress-energy tensor of all matter and energy $(G_{\mu\nu} = 8\pi G T_{\mu\nu})$.

We may consider the Hubble parameter H(z) to be fixed by observations. In a dark energy model, $\bar{\rho}$ is given by the Friedman equation of GR: $\bar{\rho} = 3H^2/8\pi G$. The equation of state parameter is $w = -1 - 2\dot{H}/3H^2$. The corresponding modified gravity model has matter density to be determined from its Friedman-like equation. We will consider MG models dominated by dark matter and baryons at late times.

A. Metric and fluid perturbations

With the smooth variables fixed, we will consider perturbations as a way of testing the models. In the Newtonian gauge, scalar perturbations to the metric are fully specified by two scalar potentials Ψ and Φ :

$$ds^{2} = -(1 - 2\Psi)dt^{2} + (1 - 2\Phi)a^{2}(t)d\vec{x}^{2}, \qquad (16)$$

where a(t) is the expansion scale factor. This form for the perturbed metric is fully general for any metric theory of gravity, aside from having excluded vector and tensor perturbations (see [26] and references therein for justifications). Note that Ψ corresponds to the Newtonian potential for the acceleration of particles, and that in general relativity $\Phi = -\Psi$ in the absence of anisotropic stresses.

A metric theory of gravity relates the two potentials above to the perturbed energy-momentum tensor. We introduce variables to characterize the density and velocity perturbations for a fluid, which we will use to describe matter and dark energy. The density fluctuation δ is given by

$$\delta(\vec{x},t) \equiv \frac{\rho(\vec{x},t) - \bar{\rho}(t)}{\bar{\rho}(t)},\tag{17}$$

where $\rho(\vec{x}, t)$ is the density and $\bar{\rho}(t)$ is the cosmic mean density. The second fluid variable is the divergence of the peculiar velocity

$$\theta \equiv \nabla_j T_0^j / (\bar{p} + \bar{\rho}) = \vec{\nabla} \cdot \vec{v}, \qquad (18)$$

where \vec{v} is the (proper) peculiar velocity. Choosing θ instead of the vector **v** implies that we have assumed **v** to be irrotational. Our notation and formalism follows that of [27].

In principle, observations of large-scale structure can directly measure the four perturbed variables introduced above: the two scalar potentials Ψ and Φ , and the density and velocity perturbations specified by δ and θ . It is convenient to work with the Fourier transforms, such as:

$$\hat{\delta}(\vec{k},t) = \int d^3x \delta(\vec{x},t) e^{-i\vec{k}\cdot\vec{x}}.$$
(19)

When we refer to length scale λ , it corresponds to a statistic such as the power spectrum on wave number $k = 2\pi/\lambda$. We will henceforth work exclusively with the Fourier space quantities and drop the $\hat{}$ symbol for convenience.

B. Linearized fluid equations

We will use the perturbation theory equations for the quasistatic regime of the growth of perturbations. We begin with the fluid equations in the Newtonian gauge, following the formalism and notation of [28].

For minimally coupled gravity models with baryons and cold dark matter, but without dark energy, we can neglect pressure and anisotropic stress terms in the evolution equations to get the continuity equation:

$$\dot{\delta} = -\left(\frac{\theta}{a} - 3\dot{\Phi}\right) \simeq -\frac{\theta}{a},$$
 (20)

where the second equality follows from the quasistatic approximation as for GR. The Euler equation is:

$$\dot{\theta} = -H\theta - \frac{k^2\Psi}{a}.$$
 (21)

We parametrize modifications in gravity by two functions $\tilde{G}_{\rm eff}(k, t)$ and $\eta(k, t)$ to get the analog of the Poisson equation and a second equation connecting Φ and Ψ [27,29]. We first write the generalization of the Poisson equation in terms of an effective gravitational constant $G_{\rm eff}$:

$$k^2 \Phi = -4\pi G_{\rm eff}(k,t) \bar{\rho}_{\rm MG} a^2 \delta_{\rm MG}.$$
 (22)

Note that the potential Φ in the Poisson equation comes from the spatial part of the metric, whereas it is the "Newtonian" potential Ψ that appears in the Euler equation (it is called the Newtonian potential as its gradient gives the acceleration of material particles). Thus in MG, one cannot directly use the Poisson equation to eliminate the potential in the Euler equation. A more useful version of the Poisson equation would relate the sum of the potentials, which determine lensing, with the mass density. We therefore introduce $\tilde{G}_{\rm eff}$ and write the constraint equations for MG as

$$k^2(\Phi - \Psi) = -8\pi \tilde{G}_{\rm eff}(k,t)\bar{\rho}_{\rm MG}a^2\delta_{\rm MG} \qquad (23)$$

$$\Phi = -\Psi \eta(k, t), \tag{24}$$

where $\tilde{G}_{\rm eff} = G_{\rm eff}(1 + \eta^{-1})/2$.

The parameter \tilde{G}_{eff} characterizes deviations in the $(\Phi - \Psi)$ - δ relation from that in GR. Since the combination $\Phi - \Psi$ is directly responsible for gravitational lensing, \tilde{G}_{eff} has a specific physical meaning: it determines the power of matter inhomogeneities to distort light. This is the

ALEXANDER BORISOV AND BHUVNESH JAIN

reason we prefer it over working with more direct generalization of Newton's constant, G_{eff} .

With the linearized equations above, the evolution of either the density or velocity perturbations can be described by a single second order differential equation. From Eqs. (20) and (21) we get, for the linear solution, $\delta(\vec{k}, t) \simeq \delta_{\text{initial}}(\vec{k})D(k, t)$,

$$\ddot{\delta} + 2H\dot{\delta} + \frac{k^2\Psi}{a} = 0.$$
 (25)

For a given theory, Eqs. (23) and (24) then allow us to substitute for Ψ in terms of δ to determine D(k, t), the linear growth factor for the density:

$$\ddot{D} + 2H\dot{D} - \frac{8\pi G_{\text{eff}}}{(1+\eta)}\bar{\rho}a^2 \qquad D = 0.$$
 (26)

What we need now are $\tilde{G}_{\rm eff}$ and η for our modified gravity model.

C. Parametrized post-Friedmann framework

Hu & Sawicki [25] also developed a formalism for simultaneous treatment of the superhorizon and quasistatic regime for modified gravity theories (in particular f(R) and DGP) [30] (see also [31]. They begin by describing the different regimes individually and the requirements they impose on the structure of such models. Consequently they describe a linear theory parametrization of the superhorizon and the quasistatic regime and test it against explicit calculation. What is important for this paper is the proposed interpolation function for the metric ratio

$$g = \frac{\Phi + \Psi}{\Phi - \Psi}.$$
 (27)

For consistency we will express formulas from Hu & Sawicki in terms of physical time instead of expansion factor. We start with a background FRW universe for which we have the curvature in terms of the Hubble parameter $R = 6\dot{H} + 12H^2$. As we mentioned the background evolution *H* is chosen to match that of flat Λ CDM. We can then compute the Compton parameter *B* for our preferred model since we know what f(R), *R* and *H* are:

$$B = \frac{f_{RR}}{1 + f_R} \dot{R} \frac{\dot{H}}{\dot{H}}.$$
 (28)

The next step is to look at the superhorizon regime. In that case we know how to calculate the potentials Φ and Ψ . Their evolution is given by [14]:

$$\ddot{\Phi} + \left(1 - \frac{\ddot{H}}{H\dot{H}} + \frac{\dot{B}}{H(1-B)} + B\frac{\dot{H}}{H^2}\right)H\dot{\Phi} + \left(2\frac{\dot{H}}{H^2} - \frac{\ddot{H}}{H\dot{H}} + \frac{\dot{B}}{H(1-B)}\right)H^2\Phi = 0, \quad (k_H \to 0)$$
(29)

$$\Psi = \frac{-\Phi - B\dot{\Phi}/H}{1-B}, \qquad (k_H \to 0). \tag{30}$$

This allows us to compute $g_{SH} = g(t, k_H \rightarrow 0)$.

Furthermore in the case of subhorizon evolution where $k_H = k/a(t)H \gg 1$ we have $g_{QS} = -\frac{1}{3}$ [14].

According to [30] in the case of f(R) theories we can use the following interpolation functions for the metric ratio:

$$g(t,k) = \frac{g_{\rm SH} + g_{\rm QS}(c_g k_H)^{n_g}}{1 + (c_g k_H)^{n_g}}.$$
 (31)

The evolution then is well described by [30] $c_g = 0.71B^{1/2}$ and $n_g = 2$ In terms of the post-Newtonian parameter: $\eta = -\Phi/\Psi$ we have $g = (\eta - 1)/(\eta + 1)$.

We still need one more ingredient, \tilde{G}_{eff} , which is given by [30]

$$\tilde{G}_{\text{eff}}(k,t) = \frac{G}{1+f_R}$$
(32)

We now have all the needed components to use in Eq. (26) for the growth factor of density perturbations. Calculations of the fractional change in the linear density power spectrum compared to GR have been done [25]. We show these in Fig. 1, using $\tilde{G}_{\rm eff}$ and η for the particular model we investigate. We have assumed the transfer function for the concordance Λ -CDM model consistent with the 5-year WMAP data [32].

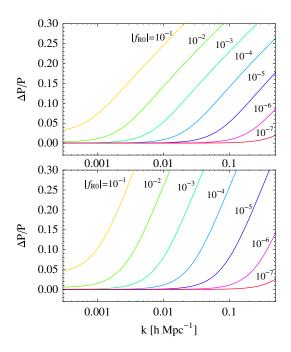


FIG. 1 (color online). Fractional change at z = 0 in the density power spectrum of the f(R) model compared to Λ CDM for a set of choices of f_{R0} . The upper panel is the n = 4 model, while the lower panel has n = 1. This figure can be compared with Fig. 4 in [25].

THREE-POINT CORRELATIONS IN f(R) MODELS OF ...

We can also use the relations given above to obtain the linear growth factors for θ and the potentials from *D*. Note that in general the growth factors for the potentials have a different *k* dependence than *D*. For example in Fig. 2 we show the fractional change in the velocity power spectrum as compared to GR

IV. THE BISPECTRUM IN PERTURBATION THEORY

A. Nonlinear fluid equations

The fluid equations in the Newtonian regime are given by the continuity, Euler and Poisson equations. Keeping the nonlinear terms that have been discarded in the study of linear perturbations above, the continuity equations gives:

$$\dot{\delta} + \theta = -\int \frac{d^3k_1}{(2\pi)^3} \frac{\vec{k} \cdot \vec{k}_1}{k_1^2} \theta(\vec{k}_1) \delta(\vec{k} - \vec{k}_1), \qquad (33)$$

where the term on the right shows the nonlinear coupling of modes. Note that the time derivatives are with respect to conformal time in this section.

The Euler equation is

$$\dot{\theta} + H\theta + k^2 \Psi = -\int \frac{d^3 k_1}{(2\pi)^3} \frac{k^2 \vec{k}_1 \cdot (\vec{k} - \vec{k}_1)}{2k_1^2 |\vec{k}_1 - \vec{k}_2|^2} \\ \times \theta(\vec{k}_1) \theta(\vec{k} - \vec{k}_1).$$
(34)

We neglect pressure and anisotropic stress as the energy density is taken to be dominated by nonrelativistic matter [33]. The Poisson equation is given by Eq. (23) and supplemented by the relation between Ψ and Φ given by Eq. (24). Using these equations we can substitute for Ψ in the Euler equation to get

$$\dot{\theta} + H\theta + \frac{8\pi\tilde{G}_{\rm eff}}{(1+\eta)}\bar{\rho}_{\rm MG}a^2\delta = -\int \frac{d^3k_1}{(2\pi)^3} \frac{k^2\vec{k}_1 \cdot (\vec{k} - \vec{k}_1)}{2k_1^2|\vec{k}_1 - \vec{k}_2|^2} \times \theta(\vec{k}_1)\theta(\vec{k} - \vec{k}_1).$$
(35)

Eqs. (33) and (35) are two equations for the two variables δ and θ . They constitute a fully nonlinear description and can be solved once η and \tilde{G}_{eff} are specified. An important caveat is that they may nevertheless be invalid on strongly nonlinear scales or for particular MG theories. For the f(R)model considered here, they are valid on scales well above 1 Mpc; on smaller scales the chameleon mechanism modifies the growth of structure [34]. Since we will use perturbation theory, our approach breaks down once $\delta \sim 1$ in any case.

Next we consider perturbative expansions for the density field and the resulting behavior of the power spectrum and bispectrum. Let $\delta = \delta_1 + \delta_2 + \ldots$ where $\delta_2 \sim O(\delta_1^2)$. In the quasilinear regime, i.e. on length scales between $\sim 10-100$ Mpc, mode coupling effects can be calculated using perturbation theory. While this is strictly true only for general relativity, a MG theory that is close enough to

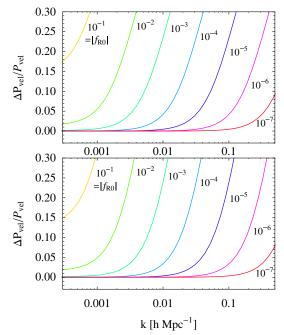


FIG. 2 (color online). Fractional change at z = 0 in the velocity power spectrum of the f(R) model compared to Λ CDM for a set of choices of f_{R0} . The upper panel is the n = 4 model, while the lower panel has n = 1.

GR to fit observations can also be expected to have this feature.

For MG, following [27], let us simplify the notation by introducing the function:

$$\zeta(k,t) = \frac{8\pi \tilde{G}_{\rm eff}}{(1+\eta)},\tag{36}$$

which is simply $4\pi G$ in GR but can vary with time and scale in MG theories. The evolution of the linear growth factor is given by substituting for Ψ in Eq. (37) to get (as above, but with conformal time here)

$$\ddot{\delta}_1 + H\dot{\delta}_1 - \zeta \bar{\rho} a^2 \delta_1 = 0. \tag{37}$$

The linear growth factor has a scale dependence for our f(R) as shown in Fig. 1.

In addition we show below that the second order solution has a functional dependence on $\tilde{G}_{\rm eff}$ and η that can differ from GR. Thus potentially distinct signatures of the scale and time dependence of $\tilde{G}_{\rm eff}(k, z)$ can be inferred from higher order terms. These rely either on features in k and t in measurements of $P_{\Phi-\Psi}$ and P_{δ} , or on the three-point functions which can have distinct signatures of MG even at a single redshift [35]. Quasilinear signatures due to $\eta(k, z)$ can also be detected via second order terms in the redshift distortion relations for the power spectrum and bispectrum. Our discussion generalizes that of [6] who examined a Yukawa-like modification of the Newtonian potential.

B. Second order solution

From a perturbative treatment of Eqs. (33) and (35) the second order term for the growth of the density field is given by [27]

$$\ddot{\delta}_{2} + H\dot{\delta}_{2} - \bar{\rho}a^{2}\zeta\delta_{2} = HI_{1}[\dot{\delta}_{1}, \delta_{1}] + I_{2}[\dot{\delta}_{1}, \dot{\delta}_{1}] + \dot{I}_{1}[\dot{\delta}_{1}, \delta_{1}], \qquad (38)$$

where I_1 and I_2 denote convolution like integrals of the two arguments shown, given by the right-hand side of Eqs. (33) and (35) as follows

$$I_1[\dot{\delta}_1, \delta_1](\vec{k}) = \int \frac{d^3k_1}{(2\pi)^3} \frac{\vec{k} \cdot \vec{k}_1}{k_1^2} \dot{\delta}_1(\vec{k}_1) \delta_1(\vec{k} - \vec{k}_1) \quad (39)$$

and

$$I_{2}[\dot{\delta}_{1}, \dot{\delta}_{1}](\vec{k}) = \int \frac{d^{3}k_{1}}{(2\pi)^{3}} \frac{k^{2}\vec{k}_{1} \cdot (\vec{k} - \vec{k}_{1})}{2k_{1}^{2}|\vec{k}_{1} - \vec{k}_{2}|^{2}} \dot{\delta}_{1}(\vec{k}_{1})\dot{\delta}_{1}(\vec{k} - \vec{k}_{1}).$$

$$\tag{40}$$

Finally, the last term in Eq. (39) is simply $\dot{I}_1[\dot{\delta}_1, \delta_1] = I_1[\ddot{\delta}_1, \delta_1] + I_1[\dot{\delta}_1, \dot{\delta}_1]$. Note that by continuing the iteration, higher order solutions can be obtained.

C. Three-point correlations

Distinct quasilinear effects are found in three-point correlations—we will use the Fourier space bispectrum. Recently Tatekawa & Tsujikawa have performed a similar perturbative analysis and presented results on the skewness [36]. We prefer to use the bispectrum as it allows one to study specific quasilinear signatures contained in the configuration dependence of triangle shapes. The bispectrum for the density field B_{δ} is defined by

$$\langle \delta(\vec{k}_1)\delta(\vec{k}_2)\delta(\vec{k}_3)\rangle = (2\pi)^3 \delta_{\rm D}(\vec{k}_1 + \vec{k}_2 + \vec{k}_3)B_\delta(\vec{k}_1, \vec{k}_2, \vec{k}_3).$$
(41)

Since $B_{\delta} \sim \langle \delta_1^3 \rangle \sim \langle \delta_1^2 \delta_2 \rangle$ (using $\langle \delta_1^3 \rangle = 0$ for an initially Gaussian density field) at tree level, the second order solution enters at leading order in the bispectrum. Note also that the wave vector arguments of the bispectrum form a triangle due to the Dirac delta function on the right-hand side above.

The bispectrum is the lowest order probe of gravitationally induced non-Gaussianity. A useful version of it is the reduced bispectrum Q, which for the density field δ is given by

$$Q_{\delta} = \frac{B_{\delta}(\vec{k}_1, \vec{k}_2, \vec{k}_3)}{P_{\delta}(k_1)P_{\delta}(k_2) + P_{\delta}(k_2)P_{\delta}(k_3) + P_{\delta}(k_1)P_{\delta}(k_3)}.$$
(42)

Q is useful because it is insensitive to the amplitude of the power spectrum; thus e.g. at tree level and in the case of a scale free linear power spectrum $P(k) \sim k^n$ it is static and scale independent for regular gravity [37].

V. RESULTS

In Fig. 3 we present the bispectrum for the f(R) model and its dependence on scale for two different redshifts. For comparison we also show the bispectra predicted in GR. In the lower panel we present the ratio of the f(R) bispectra to that in GR. We have assumed the transfer function for the concordance Λ -CDM model consistent with the 5-year WMAP data [32]. Calculation is done at tree level with $\Omega_m = 0.24$. The bispectra in f(R) gravity are enhanced relative to GR, increasingly so at high-k. The enhancement is of order 10–20% for observationally relevant scales around $k \sim 0.1$ and redshifts below unity.

We turn our attention to the reduced bispectrum Q, which is expected to show features not associated with the linear power spectrum [37]. We show two relevant cases. The first one is with equilateral triangles, shown in Fig. 4. Deviations from GR are at the percent-level, which makes them impossible to detect with current measurements. Qualitatively, the parameters of the model do influence the scale and time dependence of the reduced bispectrum.

Slightly stronger deviations from regular gravity are observed for isosceles triangle configurations, shown in Fig. 5. Once again strong scale and time variation is observed when changing the model parameters. We also

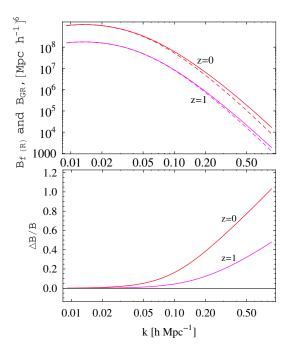


FIG. 3 (color online). Upper panel: The Bispectrum of the f(R) model for equilateral triangles depending on scale for the f(R) model with $f_{R0} = 10^{-5}$, n = 1. The corresponding regular gravity bispectrum is shown as the dashed curve. Lower panel: The ratio of the f(R) Bispectrum to the regular gravity one. Note that results beyond $k \approx 0.2$ (in this and subsequent figures) need to be tested with N-body simulations, as discussed in the text in Sec. VA.

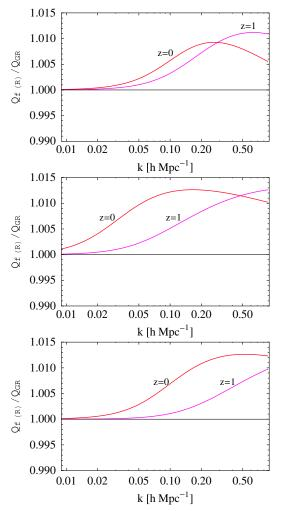


FIG. 4 (color online). The reduced bispectrum Q for equilateral triangles for the f(R) model compared to regular gravity. *Top panel:* $f_{R0} = 10^{-5}$, n = 1. *Middle panel:* $f_{R0} = 10^{-4}$, n = 4. *Bottom panel:* $f_{R0} = 10^{-5}$, n = 4.

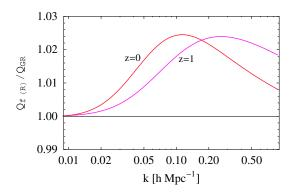


FIG. 5 (color online). The reduced bispectrum Q for isosceles triangles (ratio of sides lengths 1:3:3), where the x-axis shows the length of the smallest k in the triangle. The ratio of Q for the f(R) model with $f_{R0} = 10^{-5}$, n = 1 to regular gravity is shown.

show the angular dependence of the reduced bispectrum for 3:1 ratio configurations and its comparison to regular gravity in Fig. 6.

A. Does the Linear growth factor determine nonlinear clustering?

Quasilinear effects, and the bispectrum, in particular, show signatures of gravitational clustering. However, we find that the reduced bispectrum Q remains very close to that of GR in the modified gravity models we have considered (see also [36] for a related study). This is qualitatively similar to previous findings about the insensitivity of Q to cosmological parameters within a GR context [37].

Thus the deviations in the bispectrum are largely determined by the linear growth factor. Ambitious future surveys will be needed to achieve the percent-level measurements required to probe the unique signatures of modified gravity in the bispectrum. On the other hand, this means that the bispectrum can be used as a consistency check on the power spectrum. It has been shown that the bispectrum contains information comparable to the power spectrum, thus improving the signal-to-noise [38]. Equally importantly, it is affected by sources of systematic error in different ways and contains signatures of gravitational

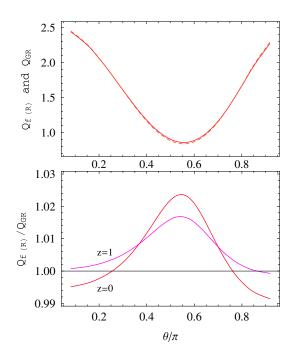


FIG. 6 (color online). Upper panel: The angular dependence of the reduced bispectrum Q for triangles with the two fixed side lengths in the ratio 1:3 and k = 0.1h/Mpc for the smaller one. The f(R) model with $f_{R0} = 10^{-5}$, n = 1 at z = 0 is used. The dashed line shows the prediction for GR. Lower panel: Comparison to regular gravity at two redshifts. We can observe that for obtuse shapes ($\theta \sim 0$) our model predicts a lower Q for f(R) gravity, while for shapes close to isosceles it is enhanced.

clustering that are unlikely to be mimicked by other effects.

Currently the results of N-body simulations for this f(R) model [34] show that our assumptions are consistent with their result for the power spectrum on scales $k \leq 0.2[h/Mpc]$). On smaller scales, the onset of nonlinearity and the chameleon mechanism invalidate our results. The deviation from the linear prediction grows fast and is of order 10% on scales $k \sim 0.2-0.5[h/Mpc]$ depending on the model. So the results in our plots on those scales will need to be carefully checked with simulations.

Modifications to the Newtonian potential were simulated by [21] (also see [6,39]). These simulation studies found that, to a good approximation, the nonlinear power spectra depend only on the initial conditions and linear growth. The standard fitting formulas for Newtonian gravity [40] were adapted to predict the nonlinear spectrum at a given redshift. Therefore tests for modified gravity using the power spectrum require either a measurement of the scale dependent growth factor (in combination with the initial spectrum measured from the CMB), or of measurements at multiple epochs. More likely a combination of probes will be used for robust tests of gravity (see e.g. [27]).

Related studies of nonlinear clustering in f(R) models or DGP gravity are in progress [41–43]; these authors are considering the power spectra, bispectra as well as halo properties, in particular, the halo mass function. The f(R)studies of [34,43] show distinct effects of the chameleon field on small scales (comparable to galaxy and cluster sized halos for most models); [30] suggest a fit for the nonlinear power spectrum with additional parameters that describe the transition to the small-scale regime. The DGP study of [41] requires inclusion of nonlinear terms in the Poisson equation. So clearly for different models there can be new nonlinearities and couplings to additional fields that impact the small-scale regime of clustering. Even so, for a class of models that includes the f(R) models studied here, the quasistatic, Newtonian description parametrized by $\tilde{G}_{\rm eff}$ and $\eta = \Phi/\Psi$ applies over a wide range of scales relevant for large-scale structure observations. In this regime, to a good approximation, many clustering statistics can be predicted using the linear growth factor and the standard gravity formalism.

B. Implications for lensing and dynamics

Lensing observations provide estimates of the convergence power spectrum and bispectrum (see e.g. [44]). For a rough estimate of these quantities, we take the source galaxies distribution to be a delta function at a given redshift and take the lensing matter to be situated at half the distance. Since we have taken the expansion history to be Λ CDM, so comoving distances are the same as in GR. With these approximations, $P_{\kappa} \propto P_{\Phi-\Psi}$. From Eq. (23) we can see that the difference of the lensing behavior of our modified gravity case and the regular gravity one is given by (see also [35])

$$P_{\Phi-\Psi} \propto P_{\delta} \left(\frac{\tilde{G}_{\text{eff}}(k, t_{1/2})}{G} \right)^2, \tag{43}$$

where $t_{1/2}$ is the physical time at the redshift of the lensing matter.

Thus we can write:

$$\frac{P_{\kappa \rm MG}}{P_{\kappa \rm GR}} \propto \frac{P_{\delta \rm MG}}{P_{\delta \rm GR}} \left(\frac{G_{\rm eff}(k, t_{1/2})}{G}\right)^2. \tag{44}$$

Analogously we can see that the ratio of convergence bispectra behaves like $(\tilde{G}_{\rm eff}(k, t_{1/2})/G)^3$ but the ratio of the reduced bispectra behaves like

$$\frac{Q_{\kappa MG}}{Q_{\kappa GR}} \propto \frac{Q_{\delta MG}}{Q_{\delta GR}} \frac{G}{\tilde{G}_{\rm eff}(k, t_{1/2})}.$$
(45)

Thus the convergence power spectrum and reduced bispectrum could be successfully used to differentiate and/or rule out models of modified gravity. Unfortunately in the currently discussed model we have Eq. (32):

$$\tau(k, t(a)) = \frac{\hat{G}_{\text{eff}}}{G} = \frac{1}{1 + f_R(a)},$$
(46)

which deviates from unity at the order of f_{R0} , which is much smaller than unity. Thus the convergence power spectrum and reduced bispectrum follow almost identically the predictions for their matter counterparts. This means that the comparison of lensing to tracers of mass fluctuations does not reveal distinct signatures of f(R)gravity.

The Newtonian potential Ψ drives dynamical observables such as the redshift space power spectrum of galaxies [27,29]. The velocity growth factor D_{θ} is related to the density growth factor via the function β :

$$D_{\theta} \propto a\beta HD,$$
 (47)

where $\beta = d \ln D/d \ln a$. This function varies with scale

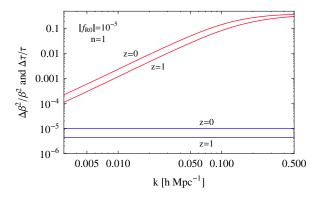


FIG. 7 (color online). The fractional change in τ (blue lines) and β^2 (red lines) for the f(R) model with $f_{R0} = 10^{-5}$, n = 1 compared to GR as a function of scale.

and expansion factor for our f(R) models. Both τ and β can be seen in Fig. 7 which clearly shows that observables based on peculiar velocities would show a clear signature of f(R) gravity. More detailed calculations of lensing and velocity statistics are beyond the scope of this study.

VI. DISCUSSION

In this paper we studied the growth of structure in an f(R) modified gravity model [25]. In the quasilinear regime, we used perturbation theory to calculate the three-point correlation function, the bispectrum, of matter. Our results are applicable up to scales at which the derivation of the quasilinear perturbation theory is still valid.

We found that in the bispectrum the dominant behavior is due to the difference in the linear growth factors between the modified gravity model and regular gravity. The bispectrum itself shows significant departures in scale and time compared to the predictions of GR. However the reduced bispectrum, which is independent of the linear growth factor in perturbation theory for GR, remains within a few percent of the regular gravity prediction. It does show interesting signatures of modified gravity at the percent level.

Our results are consistent with studies of the nonlinear regime via N-body simulations, which have found that on a wide range of scales the nonlinear power spectrum can be predicted using the (modified gravity) linear growth factor in the standard formulas developed for Newtonian gravity. Our results imply that three-point correlations follow this trend at the few percent level. (The regime around and inside halos probed by [34] to test the chameleon behavior is not included in our perturbative study.) It would be interesting to compare perturbative and simulation results for the bispectrum for the models considered here and other modified gravity models.

Upcoming surveys in the next five years will not attain the percent-level accuracy at which the reduced bispectrum shows distinct signatures of f(R) gravity. In this timeframe, the bispectrum will be useful as a consistency check on potential deviations from GR found in the power spectrum. Such a check is useful since measurement errors and scale dependent biases of tracers can mimic some of the deviations in the power spectrum. Next generation surveys, to be carried out in the coming decade, will provide sufficient accuracy to test the distinct signatures seen in our results for the reduced bispectrum. With these surveys, the bispectrum can provide truly new signatures of gravity.

ACKNOWLEDGMENTS

We are grateful to Jacek Guzik, Wayne Hu, Mike Jarvis, Justin Khoury, Matt Martino, Fabian Schmidt, Roman Scoccimarro, Ravi Sheth, Fritz Stabenau, Masahiro Takada, and Pengjie Zhang. B.J. is supported in part by NSF grant AST-0607667.

- See, e.g. D. N. Spergel *et al.*, Astrophys. J. Suppl. Ser. **170**, 377 (2007); M. Tegmark *et al.*, Phys. Rev. D **74**, 123507 (2006); A. G. Riess *et al.*, Astrophys. J. **659**, 98 (2007).
- [2] M. Milgrom, Astrophys. J. 270, 371 (1983); J.D. Bekenstein, Phys. Rev. D 70, 083509 (2004).
- [3] S. M. Carroll, V. Duvvuri, M. Trodden, and M. S. Turner, Phys. Rev. D 70, 043528 (2004); S. M. Carroll, A. De Felice, V. Duvvuri, D. A. Easson, M. Trodden, and M. S. Turner, Phys. Rev. D 71, 063513 (2005); S. Nojiri and S. D. Odintsov, Int. J. Geom. Methods Mod. Phys. 4, 115 (2007).
- [4] G. Dvali, G. Gabadadze, and M. Porrati, Phys. Lett. B 485, 208 (2000); C. Deffayet, Phys. Lett. B 502, 199 (2001).
- [5] V. Sahni, Y. Shtanov, and A. Viznyuk, J. Cosmol. Astropart. Phys. 12 (2005) 005.
- [6] M. White and C. S. Kochanek, Astrophys. J. 560, 539 (2001); A. Shirata, T. Shiromizu, N. Yoshida, and Y. Suto, Phys. Rev. D 71, 064030 (2005); C. Sealfon, L. Verde, and R. Jimenez, Phys. Rev. D 71, 083004 (2005); A. Shirata, Y. Suto, C. Hikage, T. Shiromizu, and N. Yoshida, Phys. Rev. D 76, 044026 (2007).
- [7] C. Frigerio Martins and P. Salucci, Mon. Not. R. Astron. Soc. 381, 1103 (2007).
- [8] C. Skordis, D. F. Mota, P. G. Ferreira, and C. Boehm, Phys. Rev. Lett. 96, 011301 (2006); C. Skordis, Phys. Rev. D 74,

103513 (2006).

- [9] S. Dodelson and M. Liguori, Phys. Rev. Lett. 97, 231301 (2006).
- [10] A. Lue, R. Scoccimarro, and G. Starkman, Phys. Rev. D 69, 124015 (2004).
- [11] L. Knox, Y.-S. Song, and J.A. Tyson, arXiv:astro-ph/ 0503644; M. Ishak, A. Upadhye, and D.N. Spergel, Phys. Rev. D 74, 043513 (2006).
- [12] K. Koyama and R. Maartens, J. Cosmol. Astropart. Phys. 01 (2006) 016.
- [13] T. Koivisto and H. Kurki-Suonio, Classical Quantum Gravity 23, 2355 (2006); T. Koivisto, Phys. Rev. D 73, 083517 (2006); B. Li and M.-C. Chu, Phys. Rev. D 74, 104010 (2006); B. Li and J. Barrow, Phys. Rev. D 75, 084010 (2007).
- [14] Y. Song, W. Hu, and I. Sawiki, Phys. Rev. D 75, 044004 (2007).
- [15] P. Zhang, Phys. Rev. D 73, 123504 (2006).
- [16] R. Bean, D. Bernat, L. Pogosian, A. Silvestri, and M. Trodden, Phys. Rev. D 75, 064020 (2007).
- [17] E. Linder, Phys. Rev. D 72, 043529 (2005); D. Huterer and
 E. Linder, Phys. Rev. D 75, 023519 (2007).
- [18] J.-P. Uzan, Gen. Relativ. Gravit. **39**, 307 (2007).
- [19] R. Caldwell, A. Cooray, and A. Melchiorri, Phys. Rev. D 76, 023507 (2007).

- [20] L. Amendola, M. Kunz, and D. Sapone, J. Cosmol. Astropart. Phys. 4 (2008) 013.
- [21] H. Stabenau and B. Jain, Phys. Rev. D 74, 084007 (2006).
- [22] D. Mota and J. Barrow, Mon. Not. R. Astron. Soc. 349, 291 (2004).
- [23] J. Khoury and A. Weltman, Phys. Rev. D 69, 044026 (2004); Phys. Rev. Lett. 93, 171104 (2004).
- [24] C. de Rham, S. Hofmann, J. Khoury, and A. J. Tolley, J. Cosmol. Astropart. Phys. 2 (2008) 011; C. de Rham, G. Dvali, S. Hofmann, J. Khoury, O. Pujolas, M. Redi, and A. J. Tolley, Phys. Rev. Lett. **100**, 251603 (2008).
- [25] W. Hu and I. Sawicki, Phys. Rev. D 76, 064004 (2007).
- [26] E. Bertschinger, Astrophys. J. 648, 797 (2006).
- [27] B. Jain and P. Zhang, Phys. Rev. D 78, 063503 (2008).
- [28] C.-P. Ma and E. Bertschinger, Astrophys. J. 455, 7 (1995).
- [29] P. Zhang, M. Liguori, R. Bean, and S. Dodelson, Phys. Rev. Lett. 99, 141302 (2007).
- [30] W. Hu and I. Sawicki, Phys. Rev. D 76, 104043 (2007).
- [31] M. Amin, R. Wagoner, and R. Blandford, Mon. Not. R. Astron. Soc. **390**, 131 (2008).
- [32] J. Dunkley et al., Astrophys. J. Suppl. Ser. 180, 306

(2009).

- [33] B. Jain and E. Bertschinger, Astrophys. J. 431, 495 (1994).
- [34] H. Oyaizu, M. Lima, and W. Hu, Phys. Rev. D 78, 123524 (2008).
- [35] F. Bernardeau, arXiv:astro-ph/0409224.
- [36] T. Tatekawa and S. Tsujikawa, J. Cosmol. Astropart. Phys. 9 (2008) 009.
- [37] F. Bernardeau, S. Colombi, E. Gaztañaga, and R. Scoccimarro, Phys. Rep. 367, 1 (2002).
- [38] E. Sefusatti, M. Crocce, S. Pueblas, and R. Scoccimarro, Phys. Rev. D 74, 023522 (2006).
- [39] I. Laszlo and R. Bean, Phys. Rev. D 77, 024048 (2008).
- [40] R. Smith *et al.*, Mon. Not. R. Astron. Soc. **341**, 1311 (2003).
- [41] R. Scoccimarro (unpublished).
- [42] M. Martino, H. Stabenau, and R. Sheth, Phys. Rev. D 79, 084013 (2009).
- [43] F. Schmidt, M. Lima, H. Oyaizu, and W. Hu, Phys. Rev. D 79, 083518 (2009).
- [44] M. Takada and B. Jain, Mon. Not. R. Astron. Soc. 348, 897 (2004).